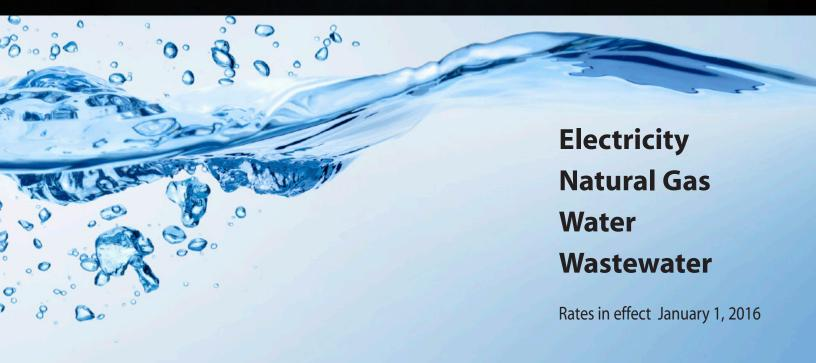


2016 UTILITY BILL COMPARISONS

for Selected U.S. Cities



Memphis residential utility bills continually rank the lowest in cost

For the past four years, Memphis Light, Gas and Water has offered the lowest price for utilities among selected cities across the country.

Each year, we strive to not only deliver the best possible price but also the highest quality of service. One way that we measure our operations is to see how Memphis stacks up against other cities when it comes to gauging typical winter bills.

We survey over 50 cities, including many that are geographically close to Memphis, as well as utilities that are similar in size. All costs covered in this survey are based on published rates effective Jan. 1, 2016.



MLGW started collecting data on rates in the early 1990s. Memphis continues to outperform many cities in terms of what customers pay for electricity, natural gas, water and wastewater services. Since 2013, Memphis has earned the top spot four years running for having the lowest combined typical winter residential utility bill of those surveyed.

Last year, a typical winter residential bill was \$251.06. This year, the bill fell slightly to \$243.79, a difference of \$7.27. Due to falling gas prices and a drop in electric rates, MLGW customers are paying less this year than last year. MLGW's financial management remains a driving force in keeping utility bills as low as possible.

MLGW is the largest three-service municipal utility system in the nation. It delivers electricity, natural gas and water throughout Memphis and Shelby County.









The information in this book has been compiled to ensure maximum accuracy at the time of publication. Representative utilities provided the data, or MLGW calculated the rates through the collection of publicized rate and tariff information. MLGW cannot guarantee the correctness of the information furnished and cannot be responsible for errors or omissions. For more information about the survey, please call 901-528-4607.

Memphis Light, Gas and Water Division • P.O. Box 430 • Memphis, TN 38101-0430 • 901-528-4607

We are proud to present the 2016 Utility Bill Comparisons for Selected U.S. Cities. MLGW, a division of the City of Memphis, compiled the data. The survey compares residential, commercial and industrial electric, gas, water and wastewater bills at various usage levels with rates in effect on Jan. 1, 2016. Only **FIRM RATES** are used. Cities were selected on the basis of size and geographic location.

We used the following guidelines in providing the utility figures:

- Calculations are based on monthly consumption.
- Seasonal rates are used when applicable.
- Special early payment discounts are excluded.
- Taxes not booked as revenue by the utility are excluded.
- Special rates are not used for electric space heating and water heating.















Table of Contents

Survey History	3
Typical Winter Bill	4
Electricity	5
Residential	6
Commercial	7
Industrial	8
Natural Gas	9
Residential	10
Commercial	11
Industrial	12
Water/Wastewater	13
Residential	14
Commercial	15
Industrial	15
Residential Wastewater	16
Commercial/Industrial	17
Your MLGW Bill	18

PARTICIPATING CITIES

• Austin, TX	• Jackson, MS	Oklahoma City, OK
Baltimore, MD	• Jackson, TN	• Omaha, NE
• Bellevue, WA	Jacksonville, FL	Orlando, FL
Boston, MA	Kissimmee, FL	• Pensacola, FL
Charleston, SC	• Knoxville, TN	• Peoria, IL
Charlotte, NC	• Lakeland, FL	Philadelphia, PA
Chattanooga, TN	• Las Vegas, NV	• Phoenix, AZ
• Chicago, IL	• Lincoln, NE	• Reno, NV
• Clewiston, FL	Little Rock, AR	Rosemead, CA
Columbus, OH	• Los Angeles, CA	Salt Lake City, UT
• Decatur, IL	• Louisville, KY	• San Antonio, TX
• Denver, CO	Marietta, GA	• Seattle, WA
• Detroit, MI	• Memphis, TN	Springfield, IL
• Dover, DE	Milwaukee, WI	Springfield, MO
• El Paso, TX	Myrtle Beach, SC	Springfield, VA
Greenville, SC	Nashville, TN	• St. Louis, MO
Huntsville, AL	New Orleans, LA	• Tulsa, OK
• Indianapolis, IN	New York, NY	• Washington, D.C.

Memphis tops list for low winter utility bills

For the past 25 years, Memphis customers have spent less for their winter utility bills than their counterparts in many metro areas. Since 1992, Memphis has captured the top ranking 14 times. The 2016 ranking includes what a homeowner would pay for 1,000 kilowatt-hours of electricity, 200 centum cubic feet (CCF) of gas and 10 CCF each for water and sewer. The dollar amounts have been rounded.

YEAR	RANKING	TOTAL BILL
2016	1	\$244
2015	1	251
2014	1	278
2013	1	234
2012	3	275
2011	2	269
2010	2	266
2009	9	345
2008	7	335
2007	6	363
2006	6	388
2005	3	307
2004	2	260
2003	1	214
2002	1	191
2001	1	236
2000	1	184
1999	1	176
1998	1	190
1997	1	173
1996	2	177
1995	2	177
1994	1	163
1993	1	160
1992	1	157

TYPICAL RESIDENTIAL WINTER BILL

	City, State	Electricity 1,000 kWh	Natural Gas 200 CCF	Water 10 CCF	Wastewater 10 CCF	Total
1	Memphis, TN	\$93.87	\$114.60	\$18.36	\$16.96	\$243.79
2	Oklahoma City, OK	\$87.28	\$97.00	\$32.71	\$32.76	\$249.76
3	Tulsa, OK	\$85.23	\$97.00	\$30.99	\$48.93	\$262.15
4	Springfield, MO	\$91.44	\$111.66	\$42.80	\$35.03	\$280.93
5	Columbus, OH	\$98.00	\$104.18	\$37.14	\$44.22	\$283.54
6	San Antonio, TX	\$100.82	\$122.08	\$33.86	\$33.97	\$290.73
7	Omaha, NE	\$108.94	\$108.18	\$29.43	\$53.69	\$300.24
8	Reno, NV	\$103.54	\$134.22	\$31.64	\$43.34	\$312.74
9	Little Rock, AR	\$100.34	\$146.82	\$18.73	\$48.29	\$314.18
10	St. Louis, MO	\$97.60	\$143.41	\$25.65	\$50.35	\$317.01
11	Huntsville, AL	\$94.97	\$165.70	\$22.66	\$36.12	\$319.45
12	Indianapolis, IN	\$99.13	\$129.02	\$39.09	\$53.34	\$320.58
13	New Orleans, LA	\$92.05	\$141.63	\$44.75	\$52.14	\$330.57
14	Chattanooga, TN	\$105.19	\$127.87	\$40.41	\$57.49	\$330.96
15	Louisville, KY	\$114.17	\$144.86	\$29.69	\$44.54	\$333.26
16	Nashville,TN	\$110.89	\$155.95	\$21.77	\$45.54	\$334.15
17	Jackson,TN	\$106.94	\$160.57	\$33.71	\$41.71	\$342.93
18	Austin,TX	\$98.07	\$115.84	\$54.61	\$74.57	\$343.09
19	Charlotte, NC	\$106.57	\$177.38	\$23.90	\$45.10	\$352.95
20	Detroit, MI	\$149.06	\$141.72	\$29.37	\$56.15	\$376.31
21	Bellevue, WA	\$104.74	\$182.35	\$37.74	\$61.63	\$386.46
22	Phoenix, AZ	\$130.03	\$227.46	\$19.60	\$24.41	\$401.50
23	Knoxville,TN	\$102.03	\$194.78	\$35.70	\$97.00	\$429.51
24	Lakeland, FL	\$103.37	\$270.38	\$22.96	\$45.26	\$441.97
25	Orlando, FL	\$109.43	\$270.38	\$13.71	\$50.37	\$443.89
26	Charleston, SC	\$148.27	\$191.01	\$25.85	\$87.48	\$452.61
27	Los Angeles, CA	\$150.93	\$231.05	\$46.54	\$42.37	\$470.88
28	Jacksonville, FL	\$122.50	\$270.38	\$25.54	\$57.08	\$475.50
29	Boston, MA	\$212.21	\$224.14	\$49.98	\$67.87	\$554.20

ELECTRICITY

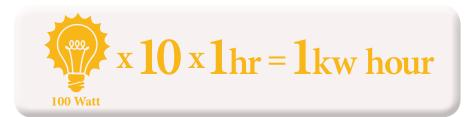


MLGW buys electricity from the Tennessee Valley Authority. TVA sells its power on a non-profit basis to 154 local power companies. As TVA's largest customer, MLGW purchases 11 percent of TVA's power.


MLGW owns and maintains over 1,000 miles of transmission lines and four connection points or substations with TVA. The utility company is capable of meeting peak system demands of up to 3.6 million kilowatts for its 427,000 electric customers.

Just recently, the American Public Power Association's Reliable Public Power Provider program gave MLGW its American Public Power highest ranking – Diamond level status.

One kilowatt-hour equals ten 100-watt light bulbs staying on for an hour.











RESIDENTIAL ELECTRIC BILLS

							-
	City, State	Company	500 kWh	1,000 kWh	1,500 kWh	2,000 kWh	2,500 kWh
1	Lincoln, NE	Lincoln Electric System	\$50.70	\$84.45	\$113.00	\$141.55	\$170.10
2	Tulsa, OK	Public Service Company of Oklahoma	\$57.68	\$85.23	\$111.16	\$135.46	\$159.76
3	Oklahoma City, OK	Oklahoma Gas and Electric Company	\$58.14	\$87.28	\$112.43	\$137.57	\$162.71
4	Springfield, MO	City Utilities of Springfield, MO	\$51.90	\$91.44	\$126.54	\$161.64	\$196.74
5	New Orleans, LA	Entergy New Orleans, Inc.	\$51.23	\$92.05	\$129.20	\$166.37	\$203.54
6	Clewiston, FL	City of Clewiston	\$49.70	\$92.90	\$136.10	\$179.30	\$222.75
7	Memphis, TN	Memphis Light, Gas and Water	\$52.28	\$93.87	\$135.45	\$177.04	\$218.62
8	Huntsville, AL	Huntsville Utilities	\$51.93	\$94.97	\$138.83	\$185.95	\$233.06
9	Seattle, WA	Seattle City Light	\$34.66	\$97.51	\$160.36	\$223.21	\$286.06
10	St. Louis, MO	Ameren Missouri	\$56.38	\$97.60	\$131.69	\$165.79	\$199.88
11	Columbus, OH	City of Columbus	\$54.35	\$98.00	\$141.65	\$185.30	\$228.95
12	Austin,TX	Austin Energy	\$44.55	\$98.07	\$159.62	\$227.14	\$294.69
13	Indianapolis, IN	Indianapolis Power and Light	\$60.82	\$99.13	\$137.45	\$175.77	\$214.09
14	Jackson, MS	Entergy Mississippi, Inc.	\$62.13	\$99.88	\$137.61	\$175.36	\$213.09
15	Little Rock, AR	Entergy Arkansas, Inc.	\$53.68	\$100.34	\$137.18	\$173.96	\$210.80
16	San Antonio, TX	CPS Energy	\$54.79	\$100.82	\$146.86	\$192.89	\$238.93
17	Knoxville,TN	Knoxville Utilities Board	\$58.52	\$102.03	\$145.55	\$189.06	\$232.58
18	Lakeland, FL	Lakeland Electric	\$56.44	\$103.37	\$153.11	\$205.66	\$258.21
19	Reno, NV	Sierra Pacific Power Company	\$59.41	\$103.54	\$147.70	\$191.83	\$235.99
20	Bellevue, WA	Puget Sound Energy	\$52.54	\$104.74	\$158.82	\$212.91	\$266.99
21	Chattanooga, TN	Electric Power Board of Chattanooga	\$57.28	\$105.19	\$153.11	\$201.02	\$248.94
22	Myrtle Beach, SC	Santee Cooper	\$59.68	\$105.35	\$151.03	\$196.70	\$242.38
23	Charlotte, NC	Duke Energy	\$59.18	\$106.57	\$153.95	\$201.34	\$248.72
24	Jackson,TN	Jackson Energy Authority	\$62.47	\$106.94	\$151.41	\$195.88	\$240.35
25	Kissimmee, FL	Kissimmee Utility Authority	\$58.61	\$107.06	\$174.48	\$229.25	\$284.02
26	Peoria, IL	Ameren Illinois	\$67.03	\$107.08	\$132.97	\$158.86	\$184.75
27	Omaha, NE	Omaha Public Power District	\$60.35	\$108.94	\$143.54	\$178.13	\$212.73
28	Orlando, FL	Orlando Utilities Commission	\$58.72	\$109.43	\$170.15	\$230.86	\$291.58
29	Springfield, IL	Ameren Illinois	\$66.95	\$109.79	\$142.48	\$175.16	\$207.85
30	Nashville,TN	Nashville Electric Service	\$61.36	\$110.89	\$160.42	\$209.95	\$259.48
31	Decatur, IL	Ameren Illinois (Rate Zone III)	\$68.44	\$112.42	\$146.25	\$180.09	\$213.92
32	Louisville, KY	Louisville Gas and Electric Company	\$63.11	\$114.17	\$165.23	\$216.30	\$267.36
33	Marietta, GA	Marietta Board of Lights & Water	\$67.73	\$121.32	\$172.41	\$223.50	\$274.59
34	Jacksonville, FL	Jacksonville Energy Authority	\$64.16	\$122.50	\$180.85	\$239.19	\$297.54
35	Las Vegas, NV	Nevada Power Company	\$69.22	\$125.64	\$182.11	\$238.53	\$295.24
36	Phoenix, AZ	Arizona Public Service Company	\$69.12	\$130.03	\$184.62	\$238.28	\$293.58
37	Pensacola, FL	Gulf Power Company	\$77.34	\$135.58	\$193.85	\$252.09	\$310.35
38	Charleston, SC	South Carolina Electric & Gas Company	\$79.70	\$148.27	\$215.18	\$282.08	\$348.99
39	Detroit, MI	DTE Electric Company	\$73.77	\$149.06	\$224.51	\$299.95	\$375.40
40	Los Angeles, CA	City of Los Angeles	\$70.66	\$150.93	\$231.20	\$311.47	\$391.74
41	Boston, MA	NSTAR Electric and Gas	\$109.32	\$212.21	\$315.10	\$417.99	\$520.88
42	Rosemead, CA	Southern California Edison (SCE)	\$94.29	\$242.38	\$393.58	\$514.29	\$665.49

COMMERCIAL ELECTRIC BILLS

	40 kW 5,000 kW	h		100 kW 10,000 kW	'h		500 kW 100,000 k			1,500 kW 500,000 kWh			
1	Oklahoma City	\$308.45	1	Lincoln	\$636.75	1	Tulsa	\$6,421.32	1	Oklahoma City	\$26,331.50		
2	Lincoln	\$330.25	2	Tulsa	\$722.17	2	Oklahoma City	\$6,532.30	2	Tulsa	\$30,229.20		
3	Tulsa	\$396.09	3	Peoria	\$901.54	3	Seattle	\$7,910.00	3	St. Louis	\$33,450.74		
4	Seattle	\$424.00	4	Springfield, IL	\$902.77	4	Charlotte	\$7,931.96	4	Charlotte	\$35,677.08		
5	Omaha	\$440.48	5	Seattle	\$907.00	5	St. Louis	\$8,120.15	5	Lincoln	\$36,240.00		
6	St. Louis	\$449.51	6	Decatur	\$913.83	6	Jackson, MS	\$9,072.03	6	Seattle	\$36,621.36		
7	Peoria	\$480.94	7	St. Louis	\$1,008.68	7	Little Rock	\$9,461.90	7	Omaha	\$36,775.3		
8	Springfield, IL	\$481.58	8	Oklahoma City	\$1,083.32	8	New Orleans	\$9,474.72	8	Jackson, MS	\$37,007.28		
9	Decatur	\$487.23	9	Detroit	\$1,122.38	9	Huntsville	\$9,853.62	9	Little Rock	\$38,049.35		
10	Memphis	\$492.87	10	Charlotte	\$1,152.76	10	Lincoln	\$10,248.00	10	New Orleans	\$38,398.08		
11	Huntsville	\$502.34	11	Little Rock	\$1,157.25	11	Orlando	\$10,607.00	11	Springfield, MO	\$40,005.00		
12	Bellevue	\$515.94	12	New Orleans	\$1,304.23	12	Springfield, MO	\$10,725.00	12	Lakeland	\$43,361.4		
13	Lakeland	\$519.61	13	Clewiston	\$1,309.00	13	Lakeland	\$10,844.29	13	Indianapolis	\$44,193.6		
14	Jackson,TN	\$527.70	14	Jackson, MS	\$1,341.39	14	Clewiston	\$10,975.00	14	Myrtle Beach	\$44,917.00		
15	Knoxville	\$528.35	15	Jacksonville	\$1,410.63	15	Detroit	\$11,144.78	15	Orlando	\$45,235.0		
16	Little Rock	\$541.90	16	Charleston	\$1,442.38	16	Indianapolis	\$11,343.27	16	Huntsville	\$46,328.9		
17	Orlando	\$545.20	17	Lakeland	\$1,456.33	17	Memphis	\$11,824.37	17	Memphis	\$46,946.8		
18	Chattanooga	\$555.60	18	Bellevue	\$1,483.57	18	Jackson TN	\$11,932.00	18	Jackson, TN	\$47,268.0		
19	Charlotte	\$561.47	19	Orlando	\$1,503.20	19	Omaha	\$12,548.86	19	Bellevue	\$48,072.9		
20	Detroit	\$565.58	20	Pensacola	\$1,510.46	20	Bellevue	\$12,572.16	20	Columbus	\$49,255.0		
21	Jacksonville	\$566.13	21	Omaha	\$1,541.76	21	Knoxville	\$12,597.45	21	Austin	\$49,820.0		
22	Indianapolis	\$575.11	22	Huntsville	\$1,586.07	22	Jacksonville	\$12,742.42	22	Phoenix	\$49,921.3		
23	New Orleans	\$589.07	23	Jackson,TN	\$1,693.80	23	Kissimmee	\$12,825.12	23	Clewiston	\$51,135.0		
24	Louisville	\$607.04	24	Kissimmee	\$1,696.94	24	Myrtle Beach	\$12,977.00	24	Chattanooga	\$51,705.6		
25	Nashville	\$628.68	25	Memphis	\$1,713.92	25	Nashville	\$13,083.52	25	Kissimmee	\$51,737.1		
26	Clewiston	\$636.00	26	Springfield, MO	\$1,748.50	26	Austin	\$13,172.00	26	Knoxville	\$51,970.0		
27	Jackson, MS	\$660.00	27	Indianapolis	\$1,758.59	27	Chattanooga	\$13,202.40	27	Nashville	\$52,433.9		
28	Pensacola	\$718.45	28	Chattanooga	\$1,859.80	28	Columbus	\$13,695.00	28	Charleston	\$52,685.0		
29	Charleston	\$728.83	29	Knoxville	\$1,866.70	29	Pensacola	\$13,933.39	29	Pensacola	\$53,603.8		
30	Springfield, MO	\$766.30	30	Marietta	\$1,932.58	30	Phoenix	\$13,979.21	30	Louisville	\$53,645.7		
31	Kissimmee	\$787.34	31	Nashville	\$1,942.07	31	Louisville	\$14,705.73	31	Detroit	\$55,688.7		
32	Austin	\$877.40	32	Rosemead	\$2,158.70	32	Charleston	\$15,512.25	32	Jacksonville	\$55,952.7		
33	Columbus	\$880.90	33	Austin	\$2,164.70	33	Marietta	\$15,881.58	33	Marietta	\$59,249.5		
34	Marietta	\$967.20	34	Myrtle Beach	\$2,311.50	34	Boston	\$23,519.67	34	Boston	\$95,789.5		
35	Myrtle Beach	\$967.95	35	Phoenix	\$2,318.74		Rosemead*	\$2,399.10		Peoria*	\$8,588.3		
36	Phoenix	\$1,061.55	36	Columbus	\$2,411.00		Peoria*	\$5,363.01		Springfield, IL*	\$10,112.1		
37	Rosemead	\$1,159.40	37	Louisville	\$2,460.68		Springfield, IL*	\$5,371.75		Decatur*	\$10,185.8		
38	Boston	\$1,245.14	38	Boston	\$2,983.09		Decatur*	\$6,000.73		Rosemead*	\$15,888.5		
						* E	xcludes Energy Cost	ts	* E	Excludes Energy Cost:	5		

INDUSTRIAL ELECTRIC BILLS

	5,000 kW 1,500,000 kV	Vh		20,000 kV 10,000,000 k			70,000 kV 50,000,000 k	
1	Tulsa	\$79,585.26	1	Oklahoma City	\$465,325.00	1	Oklahoma City	\$2,147,745.00
2	Oklahoma City	\$81,779.50	2	Tulsa	\$476,089.38	2	Tulsa	\$2,258,655.70
3	St. Louis	\$101,665.98	3	St. Louis	\$567,912.98	3	Lincoln	\$2,429,525.00
4	Jackson, MS	\$106,420.64	4	Lincoln	\$575,325.00	4	Huntsville	\$2,454,450.00
5	Charlotte	\$108,230.70	5	Jackson, MS	\$588,366.13	5	Jackson, MS	\$2,535,947.25
6	Seattle	\$110,904.09	6	Jackson,TN	\$598,250.00	6	St. Louis	\$2,560,613.98
7	Bellevue	\$112,081.20	7	Little Rock	\$615,334.43	7	Jackson,TN	\$2,601,750.00
8	Little Rock	\$112,783.26	8	Huntsville	\$631,750.00	8	Little Rock	\$2,773,526.02
9	Omaha	\$116,050.31	9	Charlotte	\$637,583.14	9	Omaha	\$2,804,611.73
10	Lincoln	\$116,120.00	10	Omaha	\$647,011.73	10	Myrtle Beach	\$2,830,303.60
11	New Orleans	\$118,334.26	11	Lakeland	\$656,445.00	11	Phoenix	\$2,916,017.18
12	Lakeland	\$119,529.75	12	Seattle	\$669,181.39	12	Lakeland	\$2,969,605.00
13	Springfield, MO	\$125,400.00	13	New Orleans	\$675,287.36	13	Knoxville	\$2,983,688.00
14	Huntsville	\$132,563.92	14	Myrtle Beach	\$684,304.60	14	Charlotte	\$3,054,248.14
15	Austin	\$134,215.00	15	Springfield, MO	\$687,450.00	15	New Orleans	\$3,093,634.01
16	Indianapolis	\$136,209.67	16	Bellevue	\$692,381.40	16	Memphis	\$3,113,750.00
17	Orlando	\$139,305.00	17	Rosemead	\$703,764.55	17	Springfield, MO	\$3,145,790.00
18	Myrtle Beach	\$142,074.90	18	Memphis	\$748,850.00	18	Austin	\$3,159,100.00
19	Memphis	\$145,716.84	19	Knoxville	\$749,270.00	19	Chattanooga	\$3,174,960.00
20	Louisville	\$145,880.92	20	Austin	\$751,900.00	20	Nashville	\$3,221,500.00
21	Jackson,TN	\$146,170.00	21	Chattanooga	\$752,560.00	21	Rosemead	\$3,254,630.65
22	Chattanooga	\$149,500.00	22	Indianapolis	\$753,130.67	22	Seattle	\$3,283,506.95
23	Clewiston	\$155,135.00	23	Nashville	\$762,700.00	23	Bellevue	\$3,338,578.60
24	Columbus	\$156,915.00	24	Louisville	\$771,903.69	24	Detroit	\$3,387,813.67
25	Kissimmee	\$161,177.12	25	Phoenix	\$790,811.02	25	Louisville	\$3,411,115.41
26	Charleston	\$161,940.00	26	Columbus	\$795,315.00	26	Columbus	\$3,413,315.00
27	Phoenix	\$163,330.20	27	Detroit	\$820,913.67	27	Indianapolis	\$3,438,670.67
28	Knoxville	\$164,575.00	28	Orlando	\$828,275.00	28	Jacksonville	\$3,457,164.02
29	Nashville	\$167,398.95	29	Charleston	\$856,525.00	29	Charleston	\$3,798,425.00
30	Pensacola	\$167,764.95	30	Kissimmee	\$912,057.12	30	Pensacola	\$3,812,704.67
31	Jacksonville	\$168,185.79	31	Pensacola	\$917,107.02	31	Orlando	\$3,916,075.00
32	Detroit	\$170,928.67	32	Jacksonville	\$935,112.80	32	Kissimmee	\$4,195,257.12
33	Rosemead	\$175,264.38	33	Clewiston	\$986,035.00	33	Clewiston	\$4,822,035.00
34	Boston	\$297,294.57	34	Boston	\$1,695,174.57	34	Boston	\$7,833,874.57
	Peoria*	\$24,318.36		Peoria*	\$95,820.46		Peoria*	\$345,477.46
	Springfield, IL*	\$29,394.15		Springfield, IL*	\$116,205.50		Springfield, IL*	\$417,132.50
	Decatur*	\$29,614.75		Decatur*	\$117,674.75		Decatur*	\$424,477.75
* Exc	cludes Energy Costs		* Ex	cludes Energy Costs		* Ex	cludes Energy Costs	

NATURAL GAS

MLGW currently buys natural gas and moves it via three interstate pipeline companies, Texas Gas Transmission Corp., ANR Pipeline Co. and Trunkline Gas Co. MLGW supplies 313,000 gas customers with 34 billion cubic feet of gas a year purchased from more than 30 suppliers.

In addition to natural gas, MLGW also operates a wholesale Liquefied Natural Gas facility and two retail Compressed Natural Gas stations for our customers.











RESIDENTIAL GAS BILLS

								•
	City, State	Company	10 CCF	50 CCF	100 CCF	150 CCF	200 CCF	250 CCF
1	El Paso,TX	Texas Gas Service Company	\$20.49	\$35.53	\$54.33	\$73.13	\$91.93	\$129.79
2	Oklahoma City, OK	Oklahoma Natural Gas	\$22.22	\$47.21	\$63.81	\$80.41	\$97.00	\$113.60
3	Tulsa, OK	Oklahoma Natural Gas	\$22.22	\$47.21	\$63.81	\$80.41	\$97.00	\$113.60
4	Columbus, OH	Columbia Gas of Ohio	\$28.50	\$44.44	\$64.35	\$84.27	\$104.18	\$124.10
5	Omaha, NE	Metropolitan Utilities District of Omaha	\$21.56	\$39.80	\$62.59	\$85.39	\$108.18	\$130.98
6	Springfield, MO	City Utilities of Springfield, MO	\$17.94	\$37.67	\$62.33	\$87.00	\$111.66	\$136.33
7	Memphis, TN	Memphis Light, Gas and Water	\$15.68	\$38.40	\$66.80	\$90.70	\$114.60	\$138.50
8	Austin,TX	Texas Gas Service Company	\$20.30	\$40.42	\$65.55	\$90.69	\$115.84	\$140.97
9	San Antonio, TX	CPS Energy	\$15.18	\$37.68	\$65.81	\$93.95	\$122.08	\$150.21
10	Chattanooga, TN	Chattanooga Gas Company	\$21.59	\$43.97	\$71.93	\$99.90	\$127.87	\$155.84
11	Indianapolis, IN	Citizens Energy Group	\$18.60	\$44.63	\$72.76	\$100.89	\$129.02	\$157.15
12	Milwaukee, WI	We Energies	\$16.02	\$40.10	\$70.19	\$100.29	\$130.38	\$160.48
13	Reno, NV	Sierra Pacific Power Company	\$20.01	\$44.06	\$74.11	\$104.17	\$134.22	\$164.28
14	Chicago, IL	The Peoples Gas Light and Coke Company	\$35.80	\$56.97	\$83.42	\$109.89	\$136.34	\$162.80
15	New Orleans, LA	Entergy New Orleans, Inc.	\$19.68	\$45.36	\$77.45	\$109.54	\$141.63	\$173.72
16	Detroit, MI	DTE Gas Company	\$18.52	\$44.46	\$76.88	\$109.30	\$141.72	\$174.15
17	Peoria, IL	Ameren Illinois	\$27.90	\$52.20	\$82.60	\$112.98	\$143.36	\$173.75
18	St. Louis, MO	Laclede Gas	\$34.97	\$68.71	\$93.61	\$118.51	\$143.41	\$168.30
19	Springfield, IL	Ameren Illinois	\$27.92	\$52.31	\$82.82	\$113.31	\$143.80	\$174.31
20	Louisville, KY	Louisville Gas and Electric Company	\$23.89	\$49.35	\$81.19	\$113.02	\$144.86	\$176.69
21	Little Rock, AR	CenterPoint Energy	\$17.95	\$50.76	\$82.78	\$114.80	\$146.82	\$178.84
22	Decatur, IL	Ameren Illinois (Rate Zone III)	\$27.47	\$52.68	\$84.21	\$115.72	\$147.23	\$178.76
23	Nashville,TN	Piedmont Natural Gas Company, Inc.	\$24.38	\$52.08	\$86.70	\$121.33	\$155.95	\$190.58
24	Greenville, SC	Piedmont Natural Gas Company, Inc.	\$17.41	\$47.03	\$84.05	\$121.08	\$158.10	\$195.13
25	Jackson, TN	Jackson Energy Authority	\$24.95	\$55.19	\$90.32	\$125.44	\$160.57	\$195.69
26	Huntsville, AL	Huntsville Utilities	\$13.51	\$45.55	\$85.60	\$125.65	\$165.70	\$205.75
27	Salt Lake City, UT	Questar Gas Company	\$14.91	\$47.57	\$88.38	\$129.20	\$170.01	\$210.83
28	Charlotte, NC	Piedmont Natural Gas Company, Inc.	\$18.37	\$51.85	\$93.69	\$135.54	\$177.38	\$219.23
29	Bellevue,WA	Puget Sound Energy	\$18.89	\$53.31	\$96.32	\$139.34	\$182.35	\$225.37
30	Washington DC	Washington Gas	\$18.54	\$57.88	\$96.16	\$139.32	\$182.42	\$225.58
31	Dover, DE	Chesapeake Utilities Corporation	\$23.38	\$68.18	\$108.83	\$149.48	\$190.13	\$230.78
32	Charleston, SC	South Carolina Electric & Gas Company	\$20.51	\$58.93	\$106.96	\$145.98	\$191.01	\$236.04
33	Knoxville,TN	Knoxville Utilities Board	\$18.93	\$59.22	\$104.40	\$149.59	\$194.78	\$239.96
34	Boston, MA	NSTAR Electric and Gas	\$19.28	\$62.42	\$116.32	\$170.24	\$224.14	\$278.06
35	Phoenix, AZ	Southwest Gas Corporation	\$21.54	\$64.89	\$119.08	\$173.27	\$227.46	\$281.65
36	Los Angeles, CA	Southern California Gas Company	\$14.35	\$51.76	\$111.52	\$171.28	\$231.05	\$290.80
37	Jacksonville, FL	TECO Peoples Gas	\$24.52	\$77.59	\$145.19	\$207.78	\$270.38	\$332.97
38	Lakeland, FL	TECO Peoples Gas	\$24.52	\$77.59	\$145.19	\$207.78	\$270.38	\$332.97
39	Orlando, FL	TECO Peoples Gas	\$24.52	\$77.59	\$145.19	\$207.78	\$270.38	\$332.97
40	Baltimore, MD	Washington Gas	\$24.48	\$76.71	\$141.98	\$207.27	\$272.54	\$337.83
41	Springfield, VA	Washington Gas	\$25.16	\$80.78	\$150.27	\$219.80	\$289.29	\$358.82
42	Charleston, SC	South Carolina Electric and Gas	\$25.36	\$83.21	\$155.52	\$227.83	\$300.14	\$372.45

COMMERCIAL GAS BILLS

	200 CCF			500 CCF			1,000 CCF	
1	San Antonio	\$122.08	1	Oklahoma City	\$248.60	1	Oklahoma City	\$414.59
2	El Paso	\$124.27	2	Tulsa	\$248.60	2	Tulsa	\$414.59
3	Indianapolis	\$124.34	3	El Paso	\$269.72	3	El Paso	\$502.14
4	Springfield, MO	\$130.16	4	Phoenix	\$272.67	4	Springfield, MO	\$524.80
5	Milwaukee	\$130.38	5	Indianapolis	\$277.85	5	Austin	\$525.85
6	Memphis	\$131.00	6	Springfield, MO	\$278.15	6	Indianapolis	\$525.90
7	Austin	\$131.89	7	Austin	\$279.63	7	Chicago	\$536.06
8	Chicago	\$133.61	8	Chicago	\$284.53	8	Omaha	\$538.36
9	Phoenix	\$135.17	9	Omaha	\$290.18	9	Memphis	\$560.00
10	Little Rock	\$136.27	10	San Antonio	\$290.87	10	Columbus	\$562.17
11	Omaha	\$141.27	11	Memphis	\$307.50	11	San Antonio	\$572.19
12	Oklahoma City	\$149.01	12	Milwaukee	\$317.90	12	Milwaukee	\$609.80
13	Tulsa	\$149.01	13	Little Rock	\$321.04	13	Louisville	\$613.18
14	Chattanooga	\$158.09	14	Peoria	\$332.12	14	Little Rock	\$626.47
15	Detroit	\$160.04	15	Springfield, IL	\$333.48	15	Peoria	\$645.62
16	Peoria	\$161.38	16	Decatur	\$333.84	16	Springfield, IL	\$647.69
17	Decatur	\$162.03	17	Louisville	\$335.05	17	Decatur	\$649.12
18	Springfield, IL	\$162.31	18	Columbus	\$339.00	18	Chattanooga	\$674.44
19	Louisville	\$168.17	19	Chattanooga	\$351.72	19	Greenville	\$675.64
20	Salt Lake City	\$170.01	20	Detroit	\$354.21	20	Detroit	\$677.81
21	St. Louis	\$172.09	21	Greenville	\$375.32	21	Charlotte	\$729.98
22	New Orleans	\$175.19	22	Jackson, TN	\$391.68	22	Jackson,TN	\$738.08
23	Huntsville	\$178.70	23	Charlotte	\$402.49	23	New Orleans	\$740.82
24	Boston	\$183.08	24	New Orleans	\$405.39	24	Salt Lake City	\$763.59
25	Columbus	\$183.50	25	Salt Lake City	\$409.50	25	Los Angeles	\$785.19
26	Jackson, TN	\$183.84	26	Bellevue	\$425.35	26	Bellevue	\$817.44
27	Bellevue	\$190.10	27	Boston	\$429.20	27	Boston	\$839.40
28	Greenville	\$195.13	28	Los Angeles	\$430.58	28	St. Louis	\$845.77
29	Charleston	\$195.31	29	Huntsville	\$434.00	29	Washington, D.C.	\$854.27
30	Dover	\$200.48	30	Washington, D.C.	\$443.64	30	Phoenix	\$858.92
31	Los Angeles	\$205.62	31	Charleston	\$455.96	31	Huntsville	\$859.50
32	Charlotte	\$206.00	32	Dover	\$485.40	32	Dover	\$883.40
33	Knoxville	\$225.62	33	Knoxville	\$508.73	33	Charleston	\$890.37
34	Springfield, VA	\$231.97	34	Springfield, VA	\$549.25	34	Nashville	\$941.84
35	Washington, D.C.	\$246.69	35	St. Louis	\$569.07	35	Knoxville	\$972.99
36	Baltimore	\$279.20	36	Nashville	\$583.42	36	Springfield, VA	\$1,078.05
37	Jacksonville	\$284.29	37	Baltimore	\$625.19	37	Baltimore	\$1,201.84
38	Lakeland	\$284.29	38	Jacksonville	\$632.98	38	Jacksonville	\$1,230.95
39	Orlando	\$284.29	39	Lakeland	\$632.98	39	Lakeland	\$1,230.95
40	Nashville	\$368.37	40	Orlando	\$632.98	40	Orlando	\$1,230.95

INDUSTRIAL GAS BILLS

5,	250 CCF Dem 000 CCF Consu		10	500 CCF Den 0,000 CCF Cons		5	2,500 CCF De 0,000 CCF Cons		7:	3,750 CCF De 5,000 CCF Cons	
1	Indianapolis	\$1,418.35	1	Indianapolis	\$1,692.35	1	Indianapolis	\$3,884.35	1	Indianapolis	\$5,254.35
2	Memphis	\$2,204.00	2	Nashville	\$4,156.70	2	Springfield, MO	\$15,380.00	2	Springfield, MO	\$22,670.00
3	Charlotte	\$2,353.70	3	Charlotte	\$4,357.40	3	Nashville	\$17,078.05	3	Nashville	\$23,145.05
4	Austin	\$2,433.99	4	Memphis	\$4,408.00	4	Omaha	\$18,998.58	4	Omaha	\$27,250.58
5	Nashville	\$2,478.35	5	Austin	\$4,729.39	5	Charlotte	\$19,099.95	5	Charlotte	\$27,747.20
6	Springfield, MO	\$2,498.00	6	Chicago	\$4,810.75	6	Columbus	\$21,369.24	6	Decatur	\$30,585.75
7	Columbus	\$2,500.53	7	Omaha	\$4,919.72	7	Decatur	\$21,544.69	7	Springfield, IL	\$30,668.75
8	Chicago	\$2,640.32	8	Columbus	\$4,923.48	8	Springfield, IL	\$21,658.67	8	Peoria	\$30,670.96
9	Chattanooga	\$2,676.10	9	Springfield, MO	\$4,964.50	9	Peoria	\$21,668.46	9	Columbus	\$31,229.24
10	San Antonio	\$2,768.20	10	San Antonio	\$5,011.40	10	San Antonio	\$21,890.75	10	San Antonio	\$32,648.00
11	Little Rock	\$2,849.55	11	El Paso	\$5,193.22	11	Memphis	\$22,040.00	11	Memphis	\$33,060.00
12	Bellevue	\$2,917.41	12	Chattanooga	\$5,205.99	12	Chattanooga	\$22,630.10	12	Chattanooga	\$33,268.83
13	Milwaukee	\$2,931.00	13	Little Rock	\$5,409.10	13	El Paso	\$22,857.22	13	El Paso	\$33,897.22
14	El Paso	\$2,985.22	14	Bellevue	\$5,585.64	14	Chicago	\$22,910.89	14	Chicago	\$33,961.69
15	Greenville	\$3,011.55	15	Milwaukee	\$5,676.00	15	Austin	\$23,079.15	15	Austin	\$34,403.40
16	Omaha	\$3,159.86	16	Greenville	\$5,773.10	16	Greenville	\$24,294.65	16	Greenville	\$35,043.40
17	Salt Lake City	\$3,264.56	17	Charleston	\$5,909.30	17	Little Rock	\$25,885.49	17	Little Rock	\$38,683.23
18	Detroit	\$3,266.65	18	Los Angeles	\$6,214.30	18	Bellevue	\$26,931.51	18	Bellevue	\$40,272.67
19	New Orleans	\$3,296.47	19	Salt Lake City	\$6,386.57	19	Charleston	\$27,210.50	19	Charleston	\$40,523.75
20	Peoria	\$3,420.24	20	New Orleans	\$6,478.73	20	Los Angeles	\$28,041.90	20	Milwaukee	\$40,742.47
21	Springfield, IL	\$3,428.04	21	Peoria	\$6,560.79	21	Milwaukee	\$28,350.01	21	Los Angeles	\$41,684.15
22	Knoxville	\$3,431.73	22	Springfield, IL	\$6,575.75	22	St. Louis	\$29,020.94	22	St. Louis	\$42,626.07
23	Jackson,TN	\$3,450.36	23	Detroit	\$6,583.90	23	Louisville	\$29,960.19	23	Louisville	\$44,185.44
24	Decatur	\$3,470.44	24	Decatur	\$6,661.26	24	Salt Lake City	\$30,471.25	24	Salt Lake City	\$45,041.18
25	Los Angeles	\$3,485.85	25	Knoxville	\$6,733.45	25	Detroit	\$30,541.90	25	Knoxville	\$45,214.75
26	Phoenix	\$3,974.60	26	St. Louis	\$6,738.09	26	Knoxville	\$31,097.50	26	Detroit	\$45,515.65
27	Huntsville	\$4,068.00	27	Jackson, TN	\$6,914.36	27	New Orleans	\$31,936.75	27	New Orleans	\$47,848.02
28	Boston	\$4,121.00	28	Phoenix	\$7,018.50	28	Jackson,TN	\$34,626.36	28	Jackson,TN	\$51,946.36
29	Charleston	\$4,122.28	29	Louisville	\$7,199.79	29	Boston	\$37,230.00	29	Boston	\$55,825.00
30	Washington, D.C.	\$4,139.35	30	Boston	\$7,478.00	30	Dover	\$38,568.00	30	Dover	\$57,668.00
31	Dover	\$4,188.00	31	Dover	\$8,008.00	31	Huntsville	\$40,572.00	31	Huntsville	\$60,852.00
32	Louisville	\$4,354.74	32	Huntsville	\$8,124.00	32	Washington, D.C.	\$41,096.50	32	Washington, D.C.	\$61,628.25
33	St. Louis	\$4,951.14	33	Washington, D.C.	\$8,245.70	33	Jacksonville	\$51,238.00	33	Jacksonville	\$76,707.00
34	Springfield, VA	\$5,308.45	34	Springfield, VA	\$10,596.45	34	Lakeland	\$51,238.00	34	Lakeland	\$76,707.00
35	Jacksonville	\$5,715.40	35	Jacksonville	\$11,280.80	35	Orlando	\$51,238.00	35	Orlando	\$76,707.00
36	Lakeland	\$5,715.40	36	Lakeland	\$11,280.80	36	Baltimore	\$57,713.54	36	Baltimore	\$86,546.04
37	Orlando	\$5,715.40	37	Orlando	\$11,280.80	37	Springfield, VA	\$60,335.00	37	Springfield, VA	\$90,490.00
38	Baltimore	\$5,815.04	38	Baltimore	\$11,581.54						

ARTESIAN WATER

MLGW operates one of the largest artesian water systems in the world. On a peak day, MLGW can deliver up to 250 million gallons of water to more than 254,000 customers. In the layer of water-bearing sands beneath the city, there is an abundant supply of naturally pure, high-quality water that will meet the daily needs of a city several times the size of Memphis.





WASTEWATER

The City of Memphis Public Works Department provides the area with wastewater treatment facilities. Currently, the daily usage throughout the system stands at about 150 million gallons per day – well below capacity. The system can treat up to 225 million gallons per day.





RESIDENTIAL WATER BILLS

	City, State	Company	5 CCF	10 CCF	15 CCF
1	Orlando, FL	Orlando Utilities Commission	\$10.48	\$13.71	\$20.07
2	Memphis, TN	Memphis Light, Gas and Water	\$9.18	\$18.36	\$27.54
3	Little Rock, AR	Central Arkansas Water	\$10.68	\$18.73	\$26.78
4	Phoenix, AZ	City of Phoenix	\$6.26	\$19.60	\$35.80
5	Salt Lake City, UT	Salt Lake City Public Utilities	\$14.94	\$20.74	\$26.54
6	Nashville,TN	Metro Water Services	\$10.12	\$21.77	\$33.42
7	Huntsville, AL	Huntsville Utilities	\$16.05	\$22.66	\$29.73
8	Lakeland, FL	Lakeland Electric	\$15.57	\$22.96	\$31.79
9	Charlotte, NC	Charlotte Water	\$8.36	\$23.90	\$47.45
10	Jacksonville, FL	Jacksonville Energy Authority	\$17.99	\$25.54	\$36.98
11	St. Louis, MO	City of St. Louis	\$16.80	\$25.65	\$34.50
12	Charleston, SC	Charleston Water System	\$17.35	\$25.85	\$34.35
13	Clewiston, FL	City of Clewiston	\$15.64	\$27.37	\$43.40
14	Detroit, MI	Detroit Sewerage and Water Department	\$17.99	\$29.37	\$40.75
15	Omaha, NE	Metropolitan Utilities District of Omaha	\$23.09	\$29.43	\$36.59
16	Louisville, KY	Louisville Water Company	\$20.81	\$29.69	\$41.98
17	Tulsa, OK	City of Tulsa	\$20.07	\$30.99	\$45.55
18	Reno, NV	Truckee Meadows Water Authority	\$23.70	\$31.64	\$42.76
19	Oklahoma City, OK	City of Oklahoma City - Utilities	\$21.47	\$32.71	\$44.28
20	Jackson, TN	Jackson Energy Authority	\$19.46	\$33.71	\$46.11
21	San Antonio,TX	San Antonio Water System	\$18.99	\$33.86	\$54.37
22	Knoxville,TN	Knoxville Utilities Board	\$22.45	\$35.70	\$48.95
23	Columbus, OH	City of Columbus	\$21.69	\$37.14	\$52.59
24	Bellevue,WA	City of Bellevue	\$29.44	\$37.74	\$47.82
25	New York, NY	New York City Water Board	\$19.05	\$38.10	\$57.15
26	Indianapolis, IN	Citizens Energy Group	\$23.90	\$39.09	\$54.28
27	Chattanooga, TN	American Water Company	\$19.26	\$40.41	\$61.56
28	Marietta, GA	Marietta Board of Lights & Water	\$23.75	\$42.75	\$66.39
29	Springfield, MO	City Utilities of Springfield, MO	\$27.80	\$42.80	\$57.80
30	New Orleans, LA	Sewerage and Water Board of New Orleans	\$24.53	\$44.75	\$71.71
31	Philadelphia, PA	City of Philadelphia	\$25.99	\$45.51	\$65.04
32	Los Angeles, CA	City of Los Angeles	\$23.27	\$46.54	\$69.81
33	Boston, MA	Boston Water and Sewer Commission	\$24.50	\$49.98	\$76.33
34	Austin,TX	Austin Water	\$26.00	\$54.61	\$104.28
All	Meters 5/8"				

COMMERCIAL AND INDUSTRIAL WATER BILLS

	Commerc 100 CC			Commerc 250 CCI			Commerc 500 CCI			Industr 7,500 C	
1	Salt Lake City	\$125.14	1	Orlando	\$298.67	1	Orlando	\$586.83	1	Memphis	\$7,634.23
2	Orlando	\$126.08	2	Salt Lake City	\$299.14	2	Salt Lake City	\$589.14	2	Salt Lake City	\$8,801.36
3	Huntsville	\$155.95	3	Omaha	\$362.29	3	Omaha	\$670.18	3	Jackson,TN	\$8,993.10
4	Little Rock	\$158.72	4	Huntsville	\$373.62	4	Huntsville	\$736.40	4	Orlando	\$9,025.51
5	Jacksonville	\$175.75	5	Little Rock	\$385.22	5	Memphis	\$739.23	5	Little Rock	\$9,649.17
6	Omaha	\$177.56	6	Jacksonville	\$390.70	6	Jacksonville	\$748.95	6	Reno	\$9,704.60
7	Charleston	\$181.55	7	Memphis	\$423.98	7	Little Rock	\$762.72	7	Omaha	\$9,721.94
8	St. Louis	\$188.74	8	Charleston	\$436.55	8	St. Louis	\$799.24	8	Huntsville	\$10,168.04
9	Memphis	\$209.53	9	St. Louis	\$454.24	9	Charleston	\$861.55	9	St. Louis	\$10,786.92
10	Reno	\$215.51	10	Nashville	\$552.23	10	Jackson,TN	\$1,050.26	10	Jacksonville	\$11,336.85
11	Nashville	\$231.23	11	Bellevue	\$561.17	11	Bellevue	\$1,084.92	11	Springfield, MO	\$12,247.00
12	Tulsa	\$238.25	12	Tulsa	\$579.85	12	Nashville	\$1,087.23	12	Tulsa	\$12,708.59
13	Detroit	\$244.12	13	Reno	\$582.76	13	Lakeland	\$1,141.32	13	Knoxville	\$13,056.30
14	Bellevue	\$246.92	14	Detroit	\$585.52	14	Tulsa	\$1,150.20	14	Charleston	\$13,210.1
15	Lakeland	\$252.70	15	Lakeland	\$585.93	15	Detroit	\$1,154.52	15	Nashville	\$14,326.7
16	Oklahoma City	\$256.71	16	Louisville	\$613.43	16	Reno	\$1,190.51	16	Indianapolis	\$15,244.9
17	Louisville	\$261.75	17	Oklahoma City	\$625.09	17	Louisville	\$1,200.61	17	Chattanooga	\$15,755.2
18	Charlotte	\$273.00	18	Jackson, TN	\$644.32	18	Oklahoma City	\$1,234.71	18	Columbus	\$16,579.5
19	Jackson,TN	\$277.99	19	Charlotte	\$682.50	19	Chattanooga	\$1,300.02	19	Bellevue	\$16,993.0
20	Indianapolis	\$295.30	20	San Antonio	\$704.12	20	Columbus	\$1,317.11	20	Detroit	\$17,830.0
21	San Antonio	\$297.64	21	Chattanooga	\$713.04	21	Charlotte	\$1,365.00	21	Lakeland	\$18,094.9
22	Phoenix	\$311.33	22	Indianapolis	\$721.45	22	San Antonio	\$1,381.61	22	Louisville	\$18,197.0
23	Columbus	\$329.11	23	Columbus	\$759.61	23	Springfield, MO	\$1,385.00	23	Oklahoma City	\$19,197.8
24	Philadelphia	\$340.40	24	Phoenix	\$797.33	24	Indianapolis	\$1,431.70	24	Charlotte	\$20,475.0
25	Clewiston	\$342.25	25	Springfield, MO	\$798.00	25	Knoxville	\$1,556.30	25	San Antonio	\$21,465.2
26	Springfield, MO	\$348.00	26	Philadelphia	\$813.50	26	Philadelphia	\$1,602.00	26	Philadelphia	\$22,308.4
27	Chattanooga	\$360.86	27	Clewiston	\$872.01	27	Phoenix	\$1,607.33	27	Phoenix	\$24,307.4
28	Marietta	\$362.83	28	Marietta	\$888.28	28	Clewiston	\$1,756.52	28	New Orleans	\$26,100.6
29	New York	\$381.00	29	Knoxville	\$898.80	29	Marietta	\$1,757.83	29	Clewiston	\$26,522.8
30	New Orleans	\$427.15	30	New York	\$952.50	30	New York	\$1,905.00	30	New York	\$28,575.0
31	Knoxville	\$441.30	31	New Orleans	\$1,020.75	31	New Orleans	\$2,011.85	31	Los Angeles	\$35,655.0
32	Los Angeles	\$475.40	32	Los Angeles	\$1,188.50	32	Austin	\$2,360.80	32	Boston	\$45,877.8
33	Austin	\$505.76	33	Austin	\$1,201.40	33	Los Angeles	\$2,377.00			
34	Boston	\$555.09	34	Boston	\$1,442.68	34	Boston	\$2,946.88			
All	Meters 1"		All	Meters 1"		All	Meters 1"		Jac	Meters 10", except ckson, TN 8" and attanooga, TN 8"	t

RESIDENTIAL WASTEWATER BILLS

	City, State	Company	5 CCF	10 CCF	15 CCF	
1	Memphis, TN	Memphis Light, Gas and Water	\$8.48	\$16.96	\$25.44	
2	Salt Lake City, UT	Salt Lake City Public Utilities	\$8.90	\$17.80	\$26.70	
3	Phoenix, AZ	City of Phoenix	\$12.70	\$24.41	\$36.11	
4	Clewiston, FL	City of Clewiston	\$14.84	\$25.97	\$40.67	
5	Denver, CO	City & County of Denver, Wastewater Management	\$15.12	\$26.46	\$41.58	
6	Oklahoma City, OK	City of Oklahoma City - Utilities	\$16.52	\$32.76	\$49.00	
7	San Antonio, TX	San Antonio Water System	\$19.23	\$33.97	\$48.71	
8	Philadelphia, PA	City of Philadelphia	\$20.59	\$34.62	\$48.66	
9	Springfield, MO	City Utilities of Springfield, MO	\$26.38	\$35.03	\$43.68	
10	Huntsville, AL	Huntsville Utilities	\$18.06	\$36.12	\$54.19	
11	Jackson,TN	Jackson Energy Authority	\$23.68	\$41.71	\$60.23	
12	Los Angeles, CA	City of Los Angeles	\$21.18	\$42.37	\$63.55	
13	Reno, NV	City of Reno	\$43.34	\$43.34	\$43.34	
14	Columbus, OH	City of Columbus	\$24.07	\$44.22	\$64.37	
15	Louisville, KY	Louisville & Jefferson County Metropolitan Sewer District	\$33.98	\$44.54	\$58.62	
16	Charlotte, NC	Charlotte Water	\$22.55	\$45.10	\$67.65	
17	Lakeland, FL	Lakeland Electric	\$31.08	\$45.26	\$59.43	
18	Nashville, TN	Metro Water Services	\$21.84	\$45.54	\$69.24	
19	Little Rock, AR	Little Rock Wastewater	\$29.29	\$48.29	\$67.29	
20	Tulsa, OK	City of Tulsa	\$30.48	\$48.93	\$73.53	
21	St. Louis, MO	Metropolitan St. Louis Sewer District	\$34.30	\$50.35	\$66.40	
22	Orlando, FL	City of Orlando	\$36.81	\$50.37	\$68.45	
23	New Orleans, LA	Sewerage and Water Board of New Orleans	\$37.07	\$52.14	\$72.24	
24	Marietta, GA	Marietta Board of Lights & Water	\$22.65	\$52.85	\$83.05	
25	Indianapolis, IN	Citizens Energy Group	\$34.48	\$53.34	\$74.75	
26	Omaha, NE	City of Omaha - Public Works Department	\$41.45	\$53.69	\$65.93	
27	Detroit, MI	Detroit Sewerage and Water Department	\$31.05	\$56.15	\$81.26	
28	Jacksonville, FL	Jacksonville Energy Authority	\$34.98	\$57.08	\$81.70	
29	Chattanooga, TN	City of Chattanooga Interceptor Sewer System	\$28.75	\$57.49	\$86.24	
30	New York, NY	New York City Water Board	\$30.29	\$60.58	\$90.87	
31	Bellevue, WA	City of Bellevue	\$51.83	\$61.63	\$71.43	
32	Boston, MA	Boston Water and Sewer Commission	\$33.49	\$67.87	\$102.85	
33	Austin,TX	Austin Water	\$37.40	\$74.57	\$111.75	
34	Charleston, SC	Charleston Water System	\$50.93	\$87.48	\$124.03	
35	Knoxville,TN	Knoxville Utilities Board	\$53.50	\$97.00	\$140.50	

COMMERCIAL AND INDUSTRIAL WASTEWATER BILLS

Commercial 100 CCF		Commercial 250 CCF		Commercial 500 CCF		Industrial 7,500 CCF					
1	Memphis	\$169.57	1	Memphis	\$423.93	1	Omaha	\$783.08	1	Omaha	\$12,129.95
2	Salt Lake City	\$178.00	2	Omaha	\$433.58	2	Memphis	\$847.85	2	Memphis	\$12,717.75
3	Springfield, MO	\$190.73	3	Salt Lake City	\$445.00	3	Springfield, MO	\$882.73	3	Springfield, MO	\$12,992.73
4	Phoenix	\$222.42	4	Springfield, MO	\$450.23	4	Salt Lake City	\$890.00	4	Salt Lake City	\$13,350.00
5	Omaha	\$223.88	5	Phoenix	\$554.56	5	Phoenix	\$1,108.12	5	Clewiston	\$19,246.50
6	Clewiston	\$261.45	6	Clewiston	\$645.61	6	Clewiston	\$1,287.02	6	San Antonio	\$20,110.70
7	San Antonio	\$273.45	7	San Antonio	\$668.39	7	San Antonio	\$1,326.63	7	Denver	\$21,205.80
8	Denver	\$283.50	8	Denver	\$706.86	8	Denver	\$1,413.72	8	Philadelphia	\$21,450.57
9	Philadelphia	\$292.07	9	Philadelphia	\$713.12	9	Philadelphia	\$1,414.87	9	Tulsa	\$21,577.65
10	Tulsa	\$298.50	10	Tulsa	\$727.91	10	Tulsa	\$1,444.87	10	Oklahoma City	\$23,080.88
11	Oklahoma City	\$307.25	11	Oklahoma City	\$766.03	11	Oklahoma City	\$1,525.25	11	Jackson, TN	\$23,168.93
12	St. Louis	\$341.40	12	St. Louis	\$822.90	12	St. Louis	\$1,625.40	12	St. Louis	\$24,276.40
13	Louisville	\$391.62	13	Louisville	\$929.95	13	Lakeland	\$1,829.80	13	Indianapolis	\$24,795.43
14	Lakeland	\$411.59	14	Lakeland	\$943.42	14	Louisville	\$1,830.72	14	Nashville	\$25,804.91
15	Jackson, TN	\$414.11	15	Jackson,TN	\$1,005.97	15	Jackson,TN	\$1,992.39	15	Huntsville	\$26,479.20
16	Columbus	\$414.75	16	Columbus	\$1,019.25	16	Columbus	\$2,026.75	16	Chattanooga	\$27,116.00
17	Los Angeles	\$423.65	17	Los Angeles	\$1,059.13	17	Los Angeles	\$2,118.25	17	Lakeland	\$29,264.98
18	Huntsville	\$424.86	18	Huntsville	\$1,062.16	18	Huntsville	\$2,124.32	18	Louisville	\$30,418.30
19	Indianapolis	\$438.68	19	Indianapolis	\$1,080.90	19	Indianapolis	\$2,151.28	19	Los Angeles	\$31,773.75
20	Charlotte	\$451.00	20	Nashville	\$1,114.69	20	Nashville	\$2,194.69	20	Columbus	\$32,561.75
21	Nashville	\$466.69	21	Bellevue	\$1,117.60	21	New Orleans	\$2,244.75	21	Charlotte	\$33,825.00
22	New Orleans	\$477.66	22	Charlotte	\$1,127.50	22	Charlotte	\$2,255.60	22	Bellevue	\$34,458.85
23	Detroit	\$508.04	23	New Orleans	\$1,139.58	23	Bellevue	\$2,363.85	23	New Orleans	\$34,619.20
24	Reno	\$511.95	24	Detroit	\$1,261.19	24	Jacksonville	\$2,516.02	24	Detroit	\$37,663.44
25	Bellevue	\$529.85	25	Reno	\$1,270.19	25	Detroit	\$2,516.44	25	Reno	\$37,983.90
26	Little Rock	\$535.04	26	Jacksonville	\$1,285.24	26	Reno	\$2,536.18	26	Little Rock	\$38,953.12
27	Orlando	\$539.41	27	Little Rock	\$1,307.54	27	Chattanooga	\$2,591.16	27	Jacksonville	\$39,428.55
28	Jacksonville	\$546.78	28	Orlando	\$1,345.33	28	Little Rock	\$2,595.04	28	Orlando	\$40,367.42
29	Marietta	\$558.70	29	Chattanooga	\$1,405.58	29	Orlando	\$2,690.66	29	Knoxville	\$45,169.70
30	New York	\$605.79	30	Marietta	\$1,411.85	30	Marietta	\$2,823.70	30	New York	\$45,434.25
31	Chattanooga	\$638.79	31	New York	\$1,514.48	31	New York	\$3,028.95	31	Charleston	\$54,839.38
32	Austin	\$702.95	32	Austin	\$1,741.92	32	Austin	\$3,473.54	32	Boston	\$60,678.60
33	Boston	\$729.95	33	Charleston	\$1,841.88	33	Charleston	\$3,669.38			
34	Charleston	\$745.38	34	Boston	\$1,904.32	34	Boston	\$3,894.60			
35	Knoxville	\$967.70	35	Knoxville	\$2,167.70	35	Knoxville	\$4,017.70			

COME GROW WITH US

MLGW has the necessary facilities to meet the utility needs of a growing Memphis economy. The MLGW Economic Development Department and the Greater Memphis Chamber of Commerce promote commercial and industrial development in our area. Both encourage and aid in the expansion of local industry and the relocation of new industry. MLGW cares about the economic growth and development of our community as we strive to improve the quality of life for all of our customers.







		6.8		1 /4	200	
		Your	MIL	GW	Bill	
	Lowest rates among 29 cities	Electric (1,000 kWh)	Gas (200 CCF)	Water (10 CCF)	Sewer (10 CCF)	TOTAL (Typical bill)
	Jacksonville, FL	\$122.50	\$270.38	\$25.54	\$57.08	\$475.50
What THEY Pay	St. Louis, MO	\$97.60	\$143.41	\$25.65	\$50.35	\$317.01
	Little Rock, AR	\$100.34	\$146.82	\$18.73	\$48.29	\$314.18
What YOU Pay	Memphis	\$93.87	\$114.60	\$18.36	\$16.96	\$243.79



OD/5-16/1M